

Australian Stud Book

Emergency Vaccination Record Online User Guide January 2008

For use by ASB Approved Veterinarians

Emergency Vaccination Record

This is a guide to completing Emergency Vaccination Record details. To start the process, go to the Australian Stud Book website **www.studbook.org.au**

Logging In

To access the Emergency Vaccination Record program, enter your Vet ID and password issued to you by the Australian Stud Book.

If you have forgotten your User ID or password, please contact the Australian Stud Book, and we will resend it via email immediately.

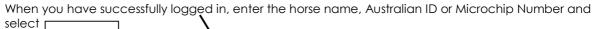


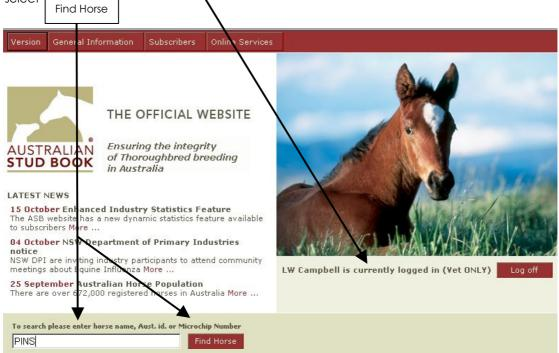


orsesPage 3	Entering Vaccinations for Named Ho
Horses Page 5	Entering Vaccinations for Unnamed
FoalsPage 8	Entering Vaccinations for Unverified

Entering Vaccinations for **Named** Horses

Step One - Selecting horse





Step Two – Vaccination History

When the horse details are displayed, select the horse's name on the maroon toolbar. When the drop down menu appears, click on 'Vaccination History'



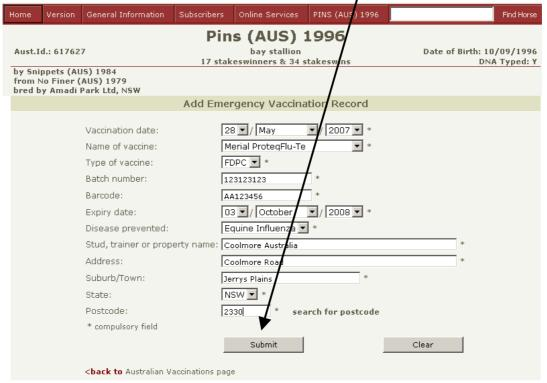
Step Three – Add Vaccination

Vaccination History will be displayed. Select 'Add Vaccination' below the history to enter a new vaccination.



Step Four- Enter Vaccination details

Enter the details of the vaccination including location horse was vaccinated. 'Disease prevented' field will be pre-determined by relevant authorities and select Submit



To ease the keying of data for horses vaccinated at the same address, the data entered will be held for the next horse you are entering records against. If the details are incorrect for the next horse, select Clear and enter the new details.

Step Five – Emergency Vaccination Record Summary

A summary of the vaccination you have entered will be displayed. If the details are correct, you have completed the vaccination record.

To add a vaccination to the same horse, select 'Add Vaccination'.

To enter vaccination records against another horse, enter horse name, Australian ID or Microchip Number in this field and select Find Horse





Australian Vaccinations								
Vaccinated Against	Date	Veterinarian	Vaccine	Batch No.	Exp Date	Location		
Equine Influenza	05/10/2007	Dr LW Campbell	Merial ProteqFlu- Te [FDPC]	123123123	03/10/2008	Coolmore Australia Denman Rd Jerrys Plains NSW		

Click here to Add Vaccination or Amend Vaccination details

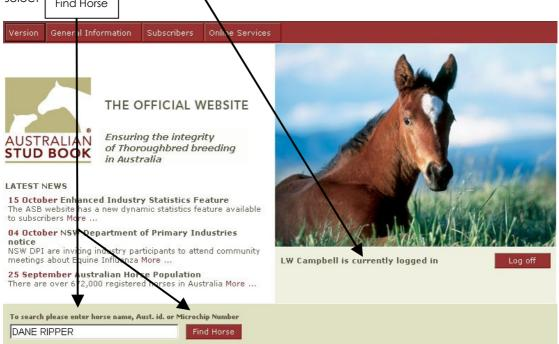
If you find an error in the vaccination record, select 'Amend Vaccination', select the 'Delete?' check box and re-enter the data.

NOTE: Amending vaccination records is restricted to the vet login that entered the vaccination.

Entering Vaccinations for **Unnamed** Horses

Step One - Selecting horse





Step Two - Accessing The Unnamed Produce

When the dam's details are displayed, select the dam's name on the maroon toolbar. When the drop down menu appears, click on 'Unnamed Produce'



Step Three – Selecting The Unnamed Produce

When the dam's unnamed progeny are displayed, select the Sex of the horse concerned



Step Four – Vaccination History

When the horse details are displayed, select the horse's suffix on the maroon toolbar. When the drop down menu appears, click on 'Vaccination History'



Step Five – Add Vaccination



Step Six- Enter Vaccination details

Enter the details of the vaccination including location horse was vaccinated. 'Disease prevented' field will be pre-determined by relevant authorities and select Submit



To ease the keying of data for horses vaccinated at the same address, the data entered will be held for the next horse you are entering records against. If the details are incorrect for the next horse, select Clear and enter the new details.

Step Seven – Emergency Vaccination Record Summary

A summary of the vaccination you have entered will be displayed. If the details are correct, you have completed the vaccination record.

To add a vaccination to the same horse, select 'Add Vaccination'.

To enter vaccination records against another horse, enter horse or dam name, Australian ID or Microchip Number in this field and select Find Horse





Australian Vaccinations									
Vaccinated Against	Date	Veterinarian	Vaccine	Batch No.	Exp Date	Location			
Equine Influenza	05/10/2007	Dr LW Campbell	Merial ProteqFlu- Te [FDPC]	123123123	03/10/2008	Coolmore Australia Denman Rd Jerrys Plains NSW			

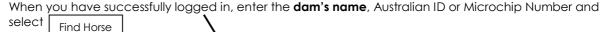
Click here to Add Vaccination or Amend Vaccination details

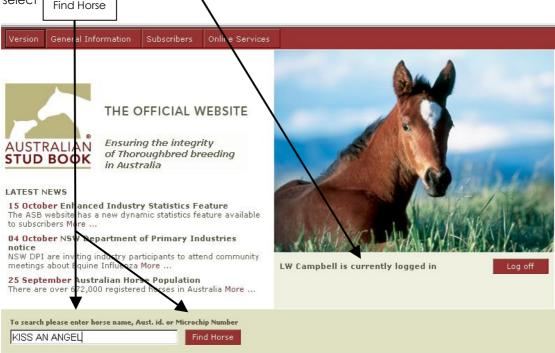
If you find an error in the vaccination record, select 'Amend Vaccination', select the 'Delete?' check box and re-enter the data.

NOTE: Amending vaccination records is restricted to the vet login that entered the vaccination.

Entering Vaccinations for **Unverified** Horses (horses that have not been parentage verified)

Step One - Selecting horse





Step Two - Accessing The Unverified Produce

When the dam's details are displayed, select the dam's name on the maroon toolbar. When the drop down menu appears, click on 'Unnamed Produce'



Step Three - Selecting The Unverified Produce

When the dam's unnamed progeny are displayed, select the dam's name on the maroon toolbar. When the drop down menu appears, click on 'Unverified Foal Vaccinations'



Step Four – Vaccination History

When the unverified horse details are displayed, select the produce Season of birth



Click on the season to add or amend vaccination details

Step Five – Add Vaccination

Vaccination History will be displayed. Select 'Add Vaccination' below the history to enter a new vaccination.



Step Six- Enter Vaccination details

Enter the details of the vaccination including location horse was vaccinated. 'Disease prevented' field will be pre-determined by relevant authorities and select Submit



To ease the keying of data for horses vaccinated at the same address, the data entered will be held for the next horse you are entering records against. If the details are incorrect for the next horse, select Clear and enter the new details.

Step Seven – Emergency Vaccination Record Summary

A summary of the vaccination you have entered will be displayed. If the details are correct, you have completed the vaccination record.

To add a vaccination to the same horse, select 'Add Vaccination'.

To enter vaccination records against another horse, enter horse or dam name, Australian ID or Microchip Number in this field and select Find Horse



If you have made an error entering the vaccination record, select check the 'Delete?' option and reenter the data.

NOTE: Amending vaccination records is restricted to the vet login that entered the vaccination.

For further information contact the Australian Stud Book on 02-9663 8411 or email studbook@ajc.org.au